



The same of the sa

First quarter in brief



EBITDA for the period NOK 379 million, compared to NOK 560 million in the previous quarter

• Includes gain of NOK 62 million related to recycling of translation differences following completion of Albury sale, while fourth quarter includes gain of NOK 236 million



Cash flow from operations NOK 470 million, an increase from NOK -78 million in the previous quarter

- Reflects receipt of CO₂ compensation for 2019 in the quarter
- Proceeds from Albury transactions included in cash flow from investing activities



Loss for the period NOK 374 million, compared to loss of NOK 158 million in the previous quarter

- Impacted by financial items of NOK -433 million, mainly due to unrealised currency loss on debt denominated in other currencies than NOK
- Additional impact of NOK -170 million from derivatives and other fair value adjustments



The Annual General Meeting held 16 April approved dividend of NOK 6.25 per share

- NOK 3.25 per share to be paid on 24 April 2020
- Board of Director's received authority to decide on payment and timing of remaining NOK 3.00 per share

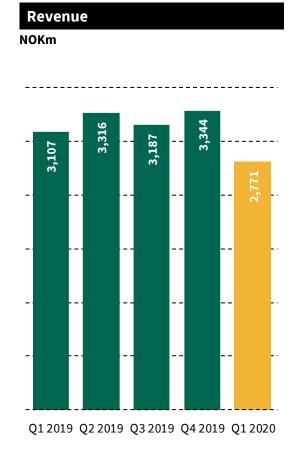


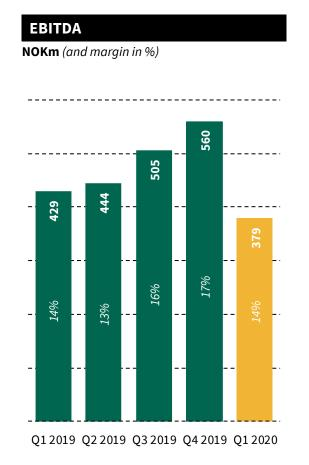
COVID-19 pandemic with significant near-term impact

- Worldwide restriction on movement reduces current demand for publication paper
- Reduced newsprint and catalogue distribution due to domestic lock downs

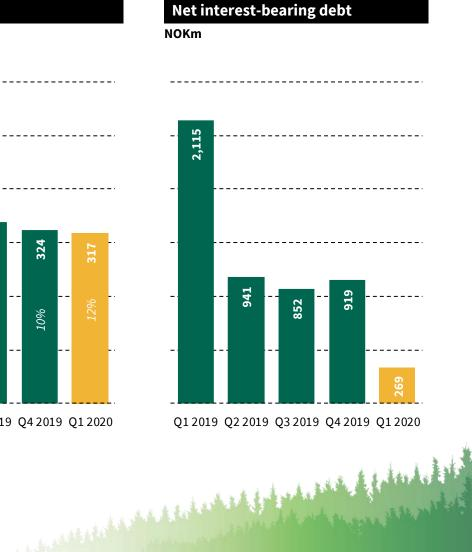


First quarter in figures











- Lower volumes mainly driven by a weaker market
- Prices declining on average 5-10% in the quarter
- Lower energy and RCP prices reducing direct costs
- Indirect costs lower due to lower labour and other indirect costs
- Favourable FX environment in the quarter
- Other includes sale of emissions allowances and effects relating to the sale of Albury (recycling of translation differences in Q1 2020 and sale of water rights and termination of energy contracts in Q4 2019)

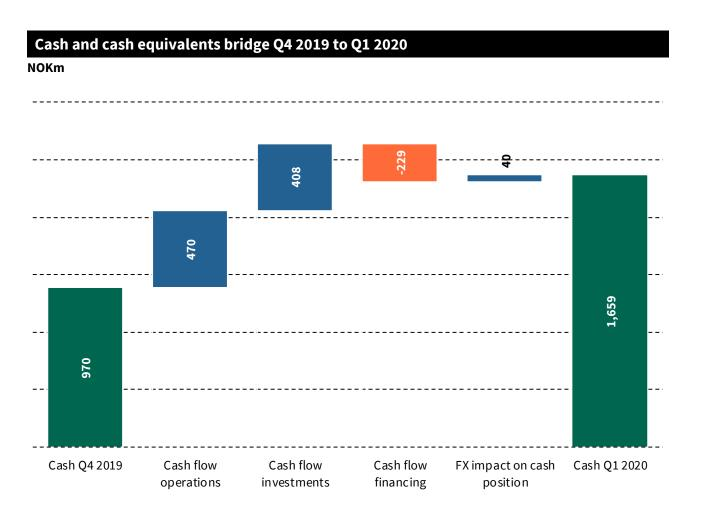


EBITDA bridge Q4 2019 to Q1 2020





Strengthening cash position

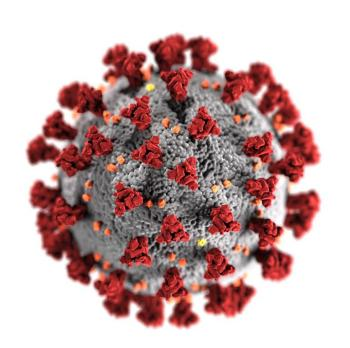


- Cash increase of NOK 689m in Q1 2020
- Cash of NOK 1,659m¹, gross debt of NOK 1,929m, and net debt of NOK 269m end of quarter
- Proceeds of NOK ~700m from Albury sale received
- Emission allowances sold in the quarter
- 2019 CO₂ compensation payment of NOK 170 million for the Norwegian mills received in the quarter
- NOK ~400m from completion of Tasmania forest sale expected Q2 2020
- DPS of NOK 3.25 to be paid 24 April, total payment of NOK 268 million



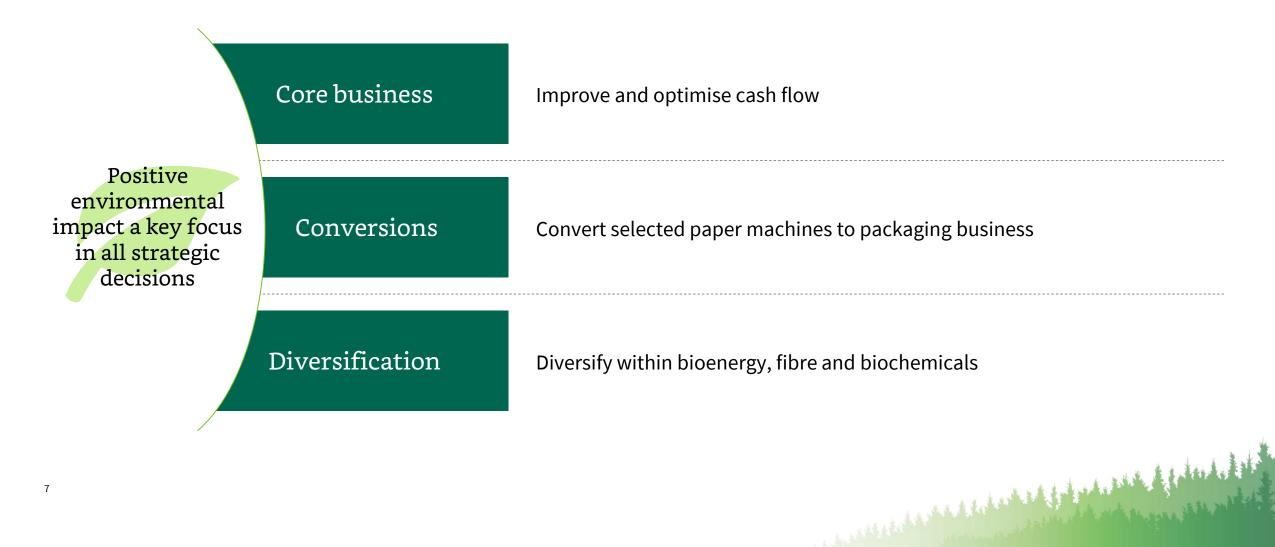
Operational update regarding COVID-19

- Top priority to ensure health of employees and their families
- Utmost efforts made to maintain production levels in the current circumstances
- General lower demand of all paper grades due to COVID-19 restrictions and its impact on the economy
- Securing sourcing of raw material and delivering of finished goods is of key importance
- Saugbrugs temporarily ceased production at PM4 and PM5 due to demand decline
- Tasman and Nature's Flame ceased production on 13 April, New Zealand easing restrictions on 28 April
- Continue progression of strategic initiatives





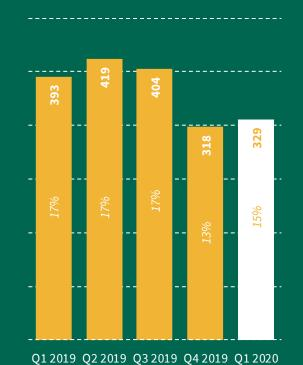
Strategic ambitions





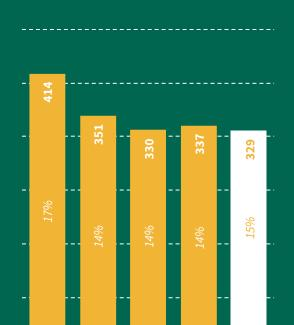
Solid quarter in Europe





EBITDA

NOKm (and margin in %)



Q12019 Q22019 Q32019 Q42019 Q12020

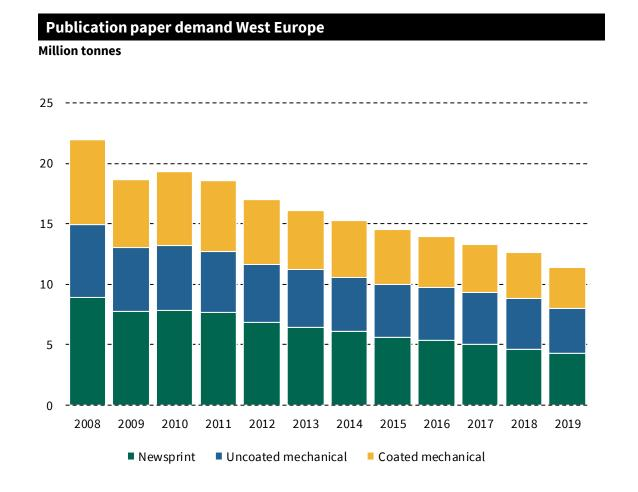
Underlying EBITDA

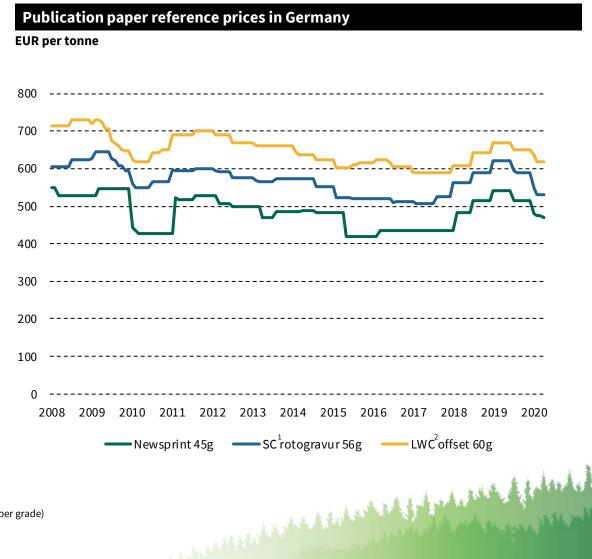
NOKm (and margin in %)

- Prices falling 5-10% during the quarter
- Lower volumes mainly driven by a weaker market
- Positive effect of lower RCP and energy prices
- Favourable currency environment
- Sale of emission allowances



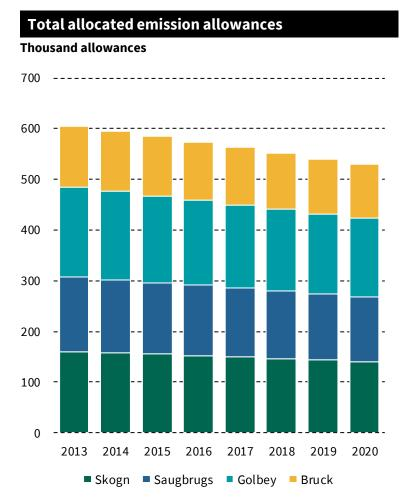
European structural demand decline for publication paper







Partial cost offset from carbon leakage initiatives

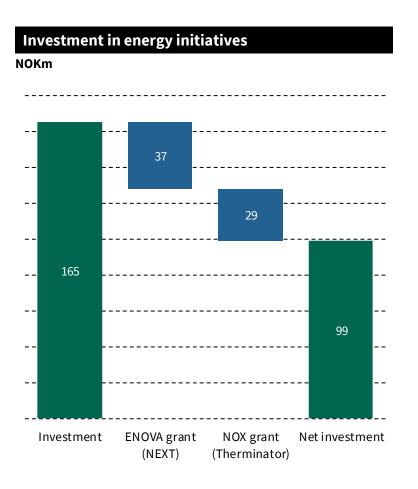




- Publication paper production is considered an industry at risk of carbon leakage
- Norske Skog is allocated allowances at the start of the year and excess allowances not required to cover emissions can be sold in the market
- Bruck is a net buyer of allowances in order to cover own emissions. Skogn, Saugbrugs and Golbey have excess allowances
- Three mills eligible for CO₂ compensation to cover increase in electricity prices resulting from energy producers purchasing allowances
- The fourth phase of the EU Emission Trading System (ETS) will commence in 2021 and last to 2030



Pioneering energy efficiency initiatives at Saugbrugs



- **NEXT:** Reduce electricity consumption in TMP production by ~90 GWh per year
- **Therminator:** Reduce thermal energy consumption by ~127 GWh per year
- Both initiatives primarily targeting PM6, the largest machine at Saugbrugs
- Further improving the industry-leading environmental profile of Saugbrugs
- Strong support both in the local community and politically
- Demonstrates Norske Skog's ability to reduce costs through innovation



Bruck boiler progressing according to plan

Bruck boiler - Waste to energy plant

Strategic rationale


- Annual revenue and cost savings of EUR ~19m
- Local debt funding of EUR 54m, project capex of EUR 72m
- 50MW energy to support strategic opportunities

Environmental rationale

- Reduce gas consumption by utilising waste material
- Fulfils actual and upcoming EU regulations

Timeline

- Q2 2019: Final investment decision
- Q1 2020: Machine order
- Q1 2022: Start-up and take-over
- Potential timeline impact from COVID-19





Planned equity minority position in Green Valley Energie

Green Valley Energie - Partnership between Norske Skog Golbey and Véolia

Strategic rationale

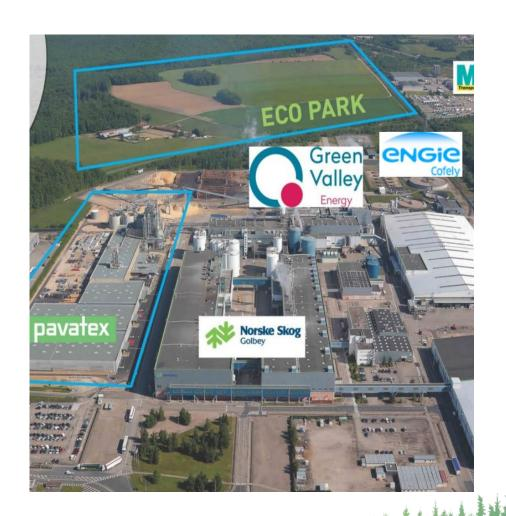
- Target limited equity cash investment in Green Valley Energie
- 70MW bio boiler and steam turbine, support strategic opportunities
- Secure cost efficient supply of steam to Golbey

Environmental rationale

- Efficient and environmental use of waste wood material
- Produce green electricity to the French grid under 20 year agreement
- Environmentally friendly disposal of production sludge

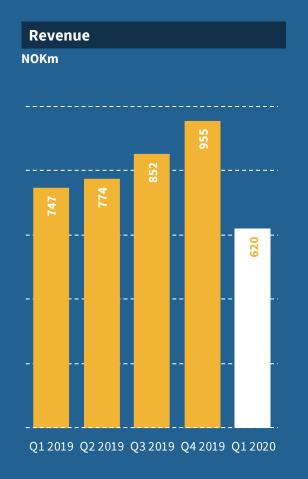
Timeline

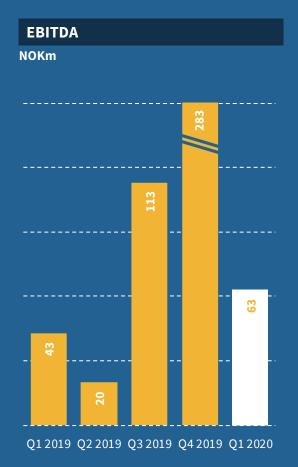
- Q4 2019: GVE successful in winning national tender
- H2 2020: Final investment decision
- H1 2023: Estimated start-up of the new biomass boiler
- Potential timeline impact from COVID-19

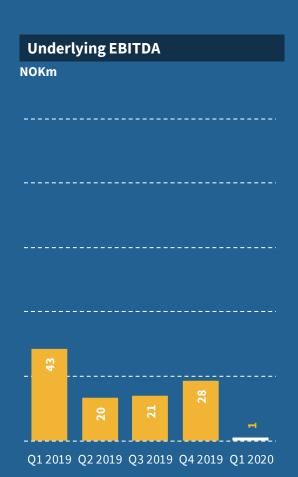




Reduced operations in Australasia following Albury sale







- Revenue decline driven by lower volumes following sale of Albury
- Weak price environment, partially offset by majority of volume sold on domestic contracts
- Q4 2019 EBITDA impacted by sale of water rights and termination of energy contracts of NOK 236 million





- Annual demand decline of 10-15% and limited profitability despite large share of contracted volumes
- Sale of the Albury mill to Visy providing net cash proceeds of NOK ~700m finalised in Q1 2020
- Sale of forest assets in Tasmania to New Forests¹ for AUD
 62.5m (NOK ~400m), cash expected end Q2 2020
- Entered into long-term wood supply agreements as part of sale transaction



Newsprint reference prices in India





Pellets capacity successfully increased to 85,000 tonnes



- Nature's Flame, a pellets company fully owned by Norske Skog
- State of the art pellet plant in Taupo, New Zealand
- Annual capacity increased from 35,000 to 85,000 tonnes
- Upgrade capex of NZD ~8m and earnings potential of NZD ~5m
- Pellets produced from sustainably sourced fibre residues and geothermal energy



Norske Skog is a frontrunner in the circular economy

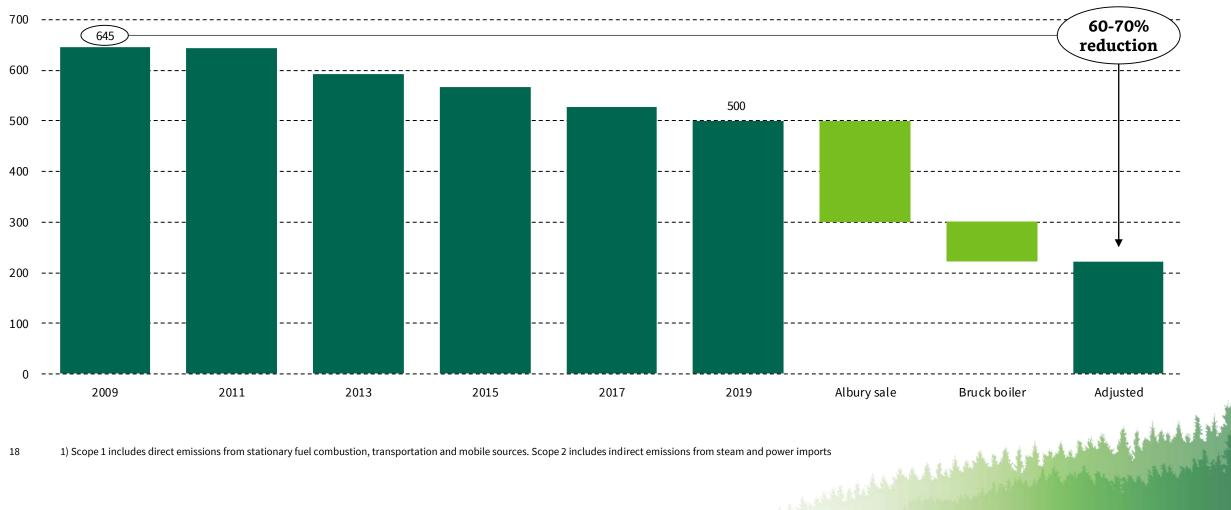


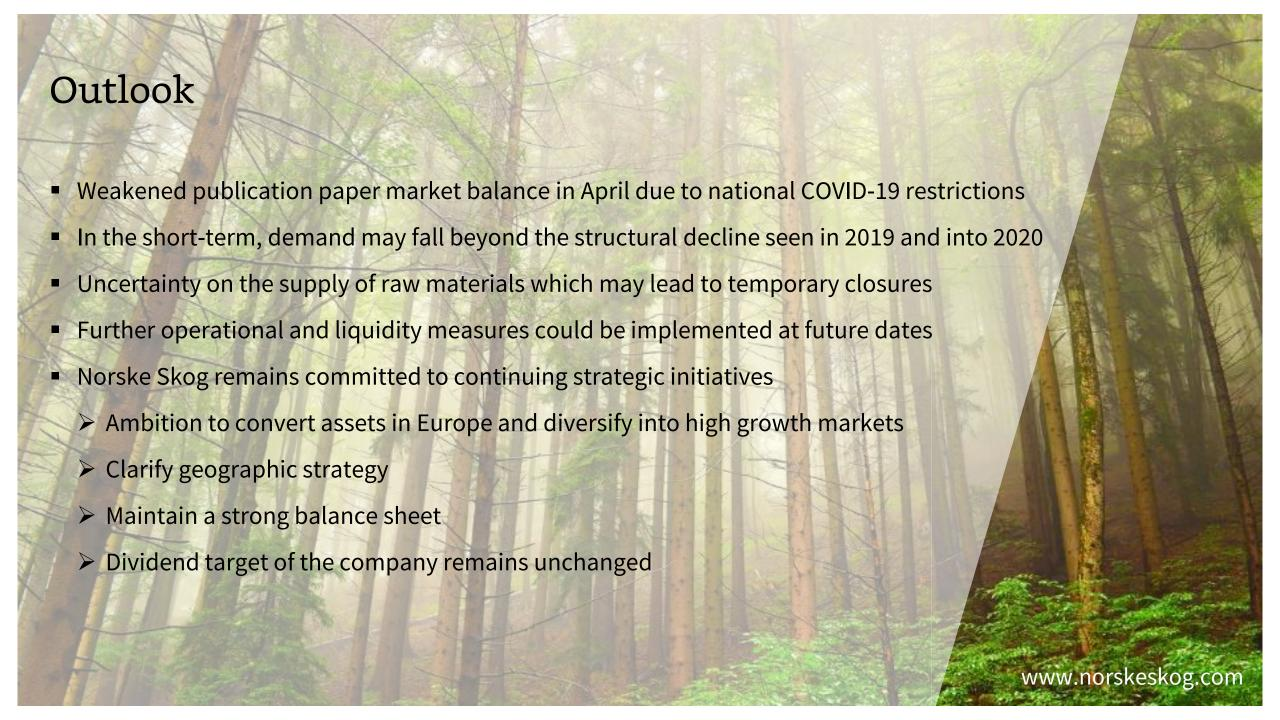
- Sustainable
 - +90% of wood fibres converted to paper in 2019, minimal waste
- Certified
 - Consumed 1.6m tonnes fresh fibre in 2019 of which ~88% was certified
- Recycled
- Recycled 0.8m tonnes of 2.3m tonnes paper produced in 2019
- Recovered
 - 80% of production-related waste used to generate thermal energy
- Energy efficient
 Comprehensive programmes in place to reduce energy consumption



Significant reduction in CO₂ footprint

Kg CO₂ scope 1 and 2 emissions per tonne paper produced¹







Norske Skog ASA

Postal address: P.O. Box 294 Skøyen, 0213 Oslo, Norway

Visitors: Sjølyst Plass 2, 0278 Oslo, Norway

Phone: +47 22 51 20 20

Email: ir@norskeskog.com

Email: info@norskeskog.com